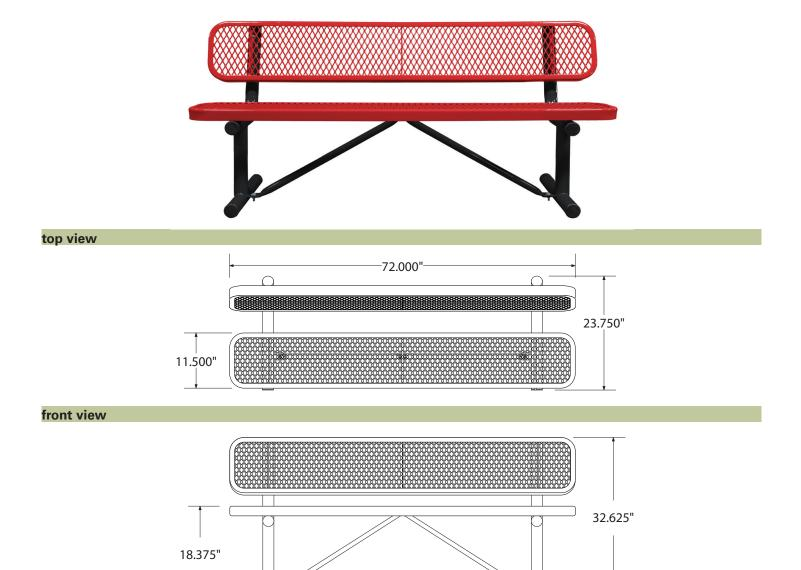
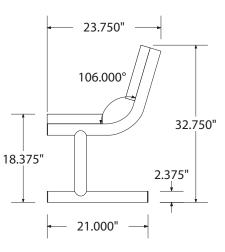
# palmer<sub>HAMILTON</sub>

## SPEC SHEET OF-B6WBP 6' EXPANDED BENCH WITH BACK - portable mount



side view



### product finish



## Coated Surfaces

- Thermoplastic coated
- Copolymer-based, environmentally safe
- Does not fade, crack, peel, or warp
- Applied at a thickness 25-30 mils.
- 5 year waranty on coating



## Construction

- Seats and tops 9 gauge steel
- 2<sup>3</sup>/<sub>8</sub>" galvanized tubular steel understructure
- Black polyester powder coat on understructure
- Galvanized hardware

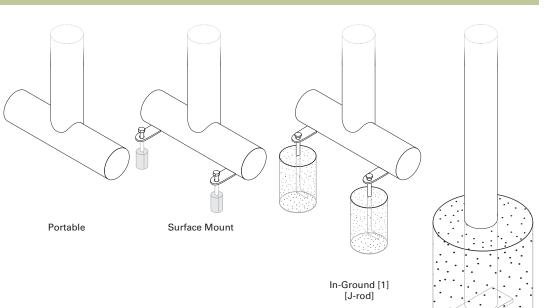
## mounting styes

P = Portable: no mount

SM = Surface Mount: concrete anchors through tabs welded to legs

#### IG= In-Ground:

J-rods set in concrete through tabs welded to legs [1] or long permanent legs with flatbar terminators set in concrete [2]



In-Ground [2] [permanent leg]

All design specifics subject to change. For all products Palmer Hamilton reserves the right to make adjustments due to changing market conditions, product discontinuation, legislative requirements or other circumstances.

