
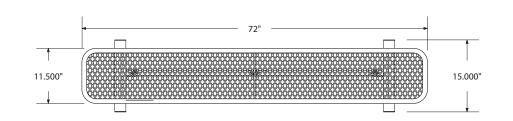
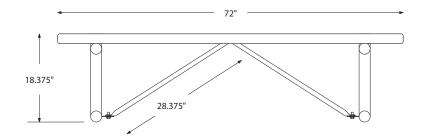
# SPEC SHEET OF-B6XPP 6' EXPANDED BENCH WITHOUT BACK - portable mount



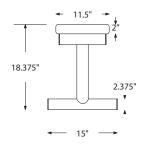
### top view



#### front view



#### side view



#### product finish



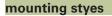
## **Coated Surfaces**

- Thermoplastic coated
  Copolymer-based env
- Copolymer-based, environmentally safe
- Does not fade, crack, peel, or warp
   Applied at a thickness 25-30
- Applied at a thickness 25-30 mils.
- 5 year waranty on coating



#### Construction

- Seats and tops 9 gauge steel
- 2<sup>3</sup>/<sub>8</sub>" galvanized tubular steel understructure
- Black polyester powder coat
  on understructure
- Galvanized hardware

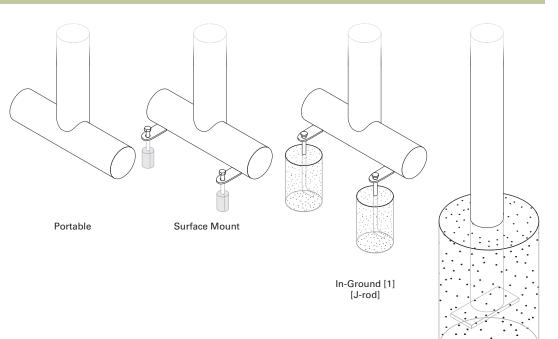


P = Portable: no mount

SM = Surface Mount: concrete anchors through tabs welded to legs

```
IG= In-Ground:
```

J-rods set in concrete through tabs welded to legs [1] or long permanent legs with flatbar terminators set in concrete [2]



In-Ground [2] [permanent leg]

All design specifics subject to change. For all products Palmer Hamilton reserves the right to make adjustments due to changing market conditions, product discontinuation, legislative requirements or other circumstances.

